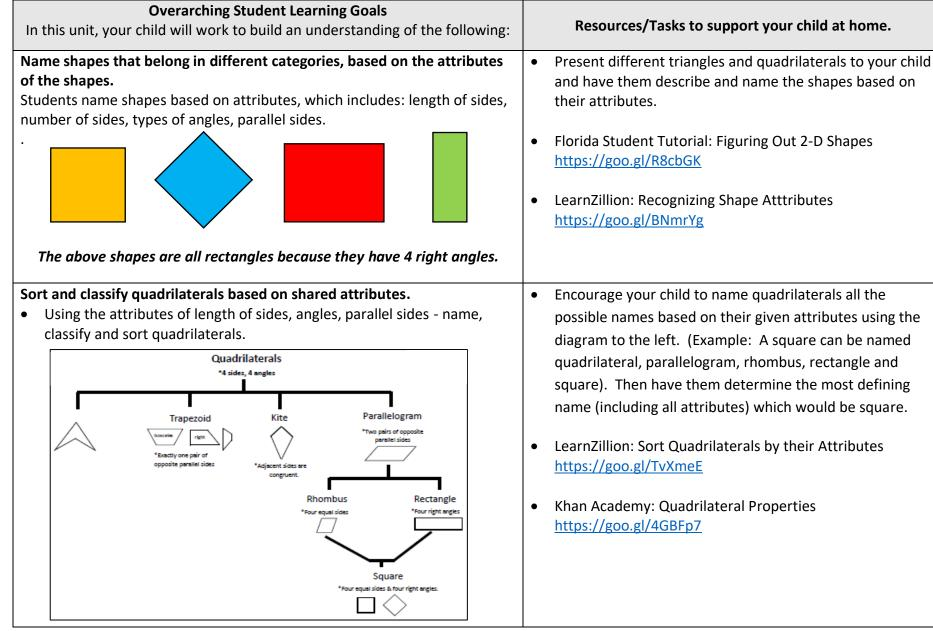
## Grade 5

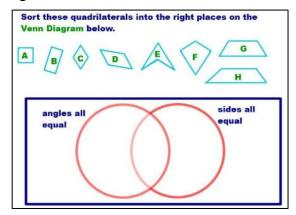
## **Classifying and Organizing Two-Dimensional Figures**



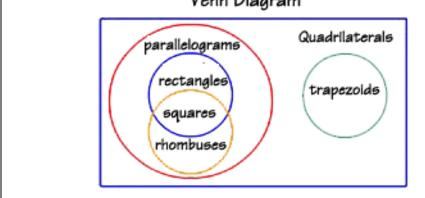
For more information on the learning goals and your child's progress, please contact your child's teacher.

## Work with Venn Diagrams to compare attributes of shapes.

 Students use attributes to compare and contrast shapes using the tool of a Venn Diagram.



• Using a Venn Diagram helps students determine multiple names for given shapes and how the shapes compare.



## Venn Diagram

- Give your child a set of quadrilaterals and have them sort them (printable venn diagram: <a href="https://goo.gl/ssWof3">https://goo.gl/ssWof3</a>) based on different attributes anyway they choose.
- Give your child a set of shapes and specific attributes to sort the shapes with. Examples include:
  - o Right angles and Parallel sides
  - $\circ$   $\,$  2 sets of congruent sides and Obtuse Angles  $\,$
  - $\circ$   $\,$  All equal sides and Right Angles  $\,$
- Florida Student Tutorial: Relationships Between Shapes <u>https://goo.gl/KFQnVR</u>
- Khan Academy: Classifying Quadrilaterals <u>https://goo.gl/CB1W2Q</u>
- NCTM Illuminations: Interactive Venn Diagram Sorter <u>https://goo.gl/4HvPYV</u>